Technical sheet:

MT 1840 A 100D ST5 S1

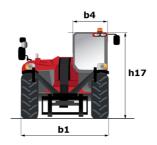


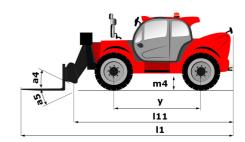


	MT 1840 A 100D ST5 S1 Created on August 12, 2025 at 7:15 PM	UTC
Capacities	Metric	
Max. capacity	4000 kg	
Max. lifting height	17.55 m	
Maximum outreach	13.08 m	
Breakout force with bucket	8391 daN	
Weight and dimensions	0001 dail	
	111 (15	
Overall length to carriage	l11 6.15 m	
Length to face of forks	l2 6.27 m	
Overall width	b1 2.36 m	
Overall height	h17 2.45 m	
Wheelbase	y 3.07 m	
Ground clearance	m4 0.37 m	
Overall cab width	b4 0.89 m	
Tilt-up angle	a4 12 °	
Tilt-down angle	a5 114°	
External turning radius (over tyres)	Wa1 3.94 m	
Unladen weight (with forks)	12650 kg	
Overall weight	12400 kg	
Tires type	Inflatable	
Standard tires	Alliance 400/80 - 24 - 162A8	
Forks length / width / section	I / e / s 1200 mm x 125 mm x 50 mm	
Performances		
Lifting	14 s	
Lowering	14 s	
Extension	19 s	
Retraction	15 s	
Scoop	5 s	
Dump	5 s	
Engine		
Engine brand	Deutz	
Engine norm	Stage V	
Engine model	TCD 3.6	
Number of cylinders / Capacity of cylinders	4 - 3621 cm ³	
	100 Hp / 75 kW	
I.C. Engine power rating - Power		
Max. torque / Engine rotation	410 Nm @ 1600 rpm	
Drawbar pull (Laden)	8391 daN	
Transmission	T	
Transmission type	Torque converter	
Number of gears (forward / reverse)	4/4	
Travel speed (laden)	25 km/h	
Max. travel speed	24.90 km/h	
Max. travel speed (may vary according to applicable regulations)	24.90 km/h	
Parking brake	Automatic negative parking brake	
Service brake	Oil-immersed multi-discs on front & rear axle	es
Hydraulics		
Hydraulic pump type	Gear pump	
Hydraulic flow / Pressure	167 l/min-270 bar	
Tank capacities		
Engine oil	10 I	
Hydraulic oil	135 I	
Diesel Exhaust fluid (AdBlue® type)	22.60	
Fuel tank	140 l	
Noise and vibration		
Noise at driving position (LpA)	79 dB	
Noise to environment (LwA)	106 dB	
Vibration on hands/arms	< 2.50 m/s²	
Miscellaneous		
Steering wheels (front / rear)	2/2	
Drive wheels (front / rear)	2/2	
Cab certification	Cabin ROPS - FOPS level 2	
Controls	JSM	
	UOIN	

MT 1840 A 100D ST5 S1 - Dimensional drawing



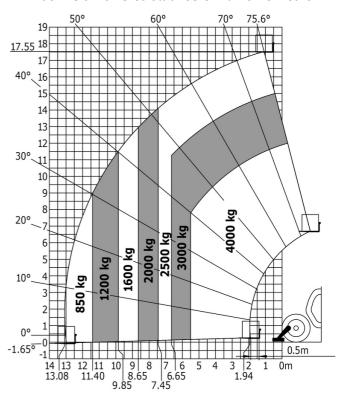




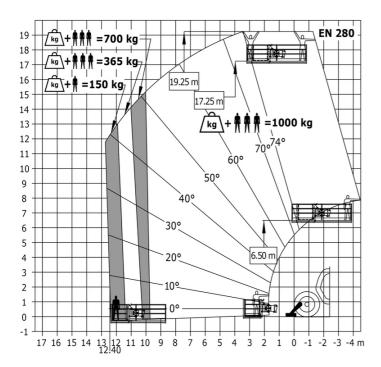
MT 1840 A 100D ST5 S1 - Load chart

Machine on tires with forks - with levelling device Metric

Machine on lowered stabilisers with forks Metric



Machine on stabilisers with Man basket Metric







Head Office

B.P. 249 - 430 rue de l'Aubinière 44150 Ancenis Cedex - France Tel: +33 (0)2 40 09 10 11 - Fax: +33 (0)2 40 09 10 97 www.manitou.com



This publication provides a description of the configuration versions and options for Manitou products, which may differ for equipment. The equipment presented in this brochure may be part of a series, as an option, or it may not be available, depending on the versions. Manitou reserves the right, at any time and without notice, to amend the specifications described and represented. The specifications provided do not bind the manufacturer. For more details, please contact your Manitou agent. This is not a contractually binding document. The presentation of the products is not contractually binding. List of specifications non-exhaustive. The logos as well as the visual identity of the company are owned by Manitou and cannot be used without authorisation. All rights reserved. The photos and diagrams contained in this brochure are only provided for consultation and information purposes.

MANITOU BF SA - Limited company with board of directors - Share capital: 39,668,399 euros - 857 802 508 RCS Nantes